











STATISTICS 2022

1

GENERAL INFORMATION







176 attendees



82 speakers



14 sponsors



22 E-posters



22 debates



2 days of congres

2

Participants





51% attendees

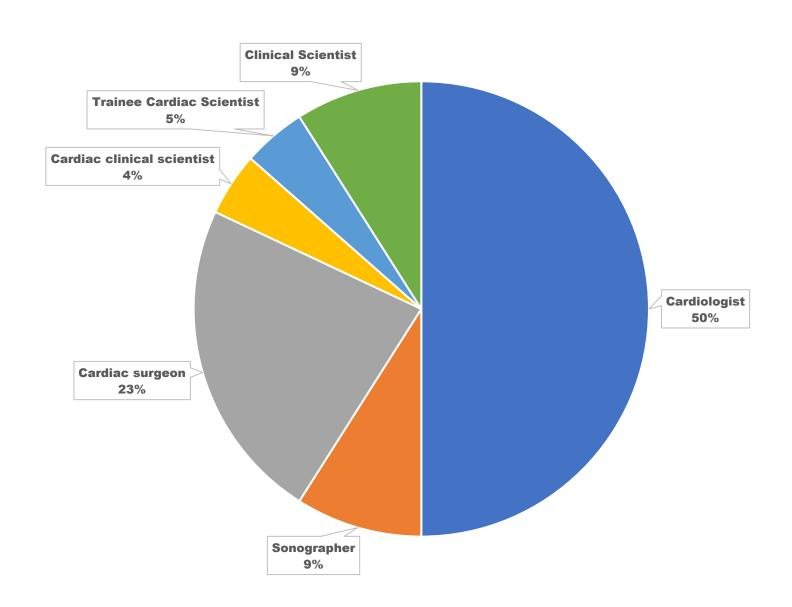


speakers

41%



DISTRIBUTION BY SPECIALITY





DISTRIBUTION BY GEOGRAPHICAL AREA

Great-Britain	116
France	15
Belgium	12
Italy	8
Croatia	4
Spain	4
United-States	4
Canada	3
Morocco	3
Mongolia	3
Norway	3
Romania	3
Switzerland	3
Germany	2
Danemark	2
Greece	2
The Netherland	2
Portugal	2
Saudi Arabia	1
Argentina	1
Austria	1
Brazil	1
United Arabic Emirates	1
Éthiopia	1
Malta	1
République of Korea	1
Sudan	1

5

PARTICIPANTS' OPINIONS

61 answers

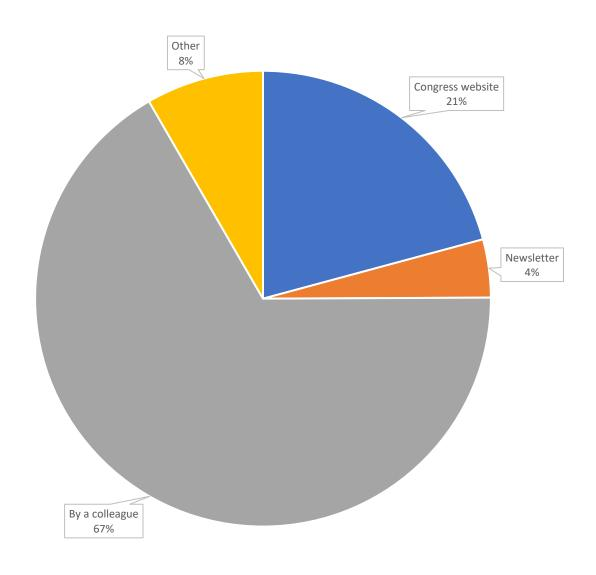
5

PARTICIPANTS' OPINIONS



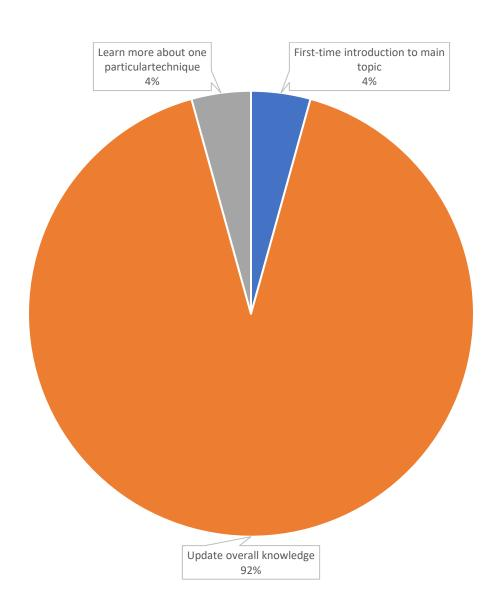


How did you learn about the congress?



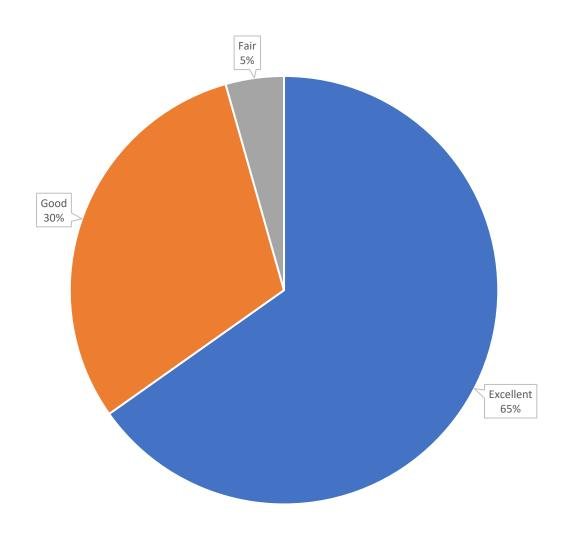


Primary reason for attending the conference



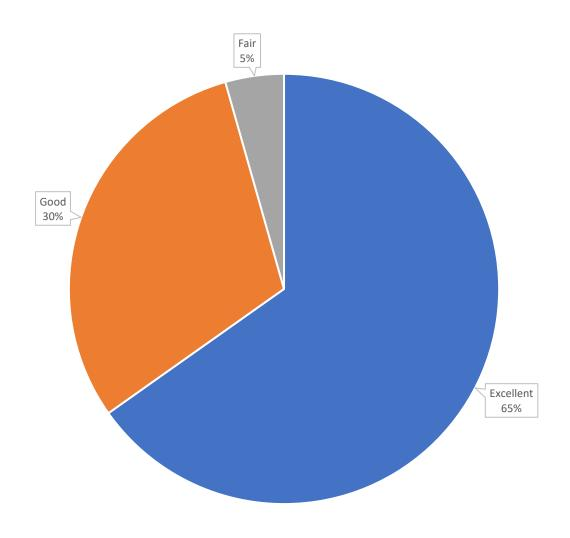


Organization of the scientific programme



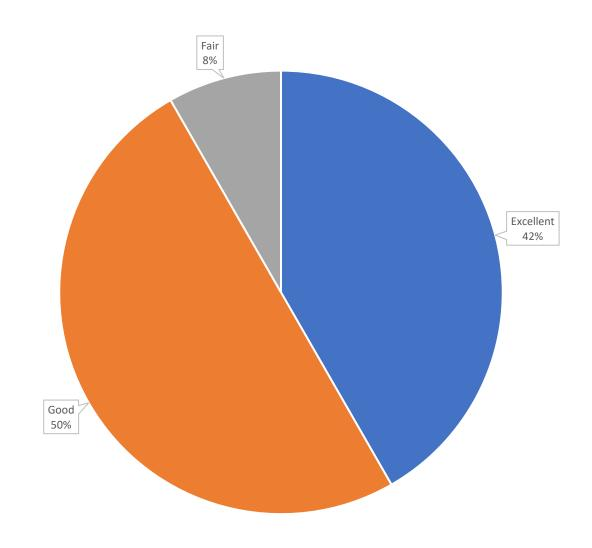


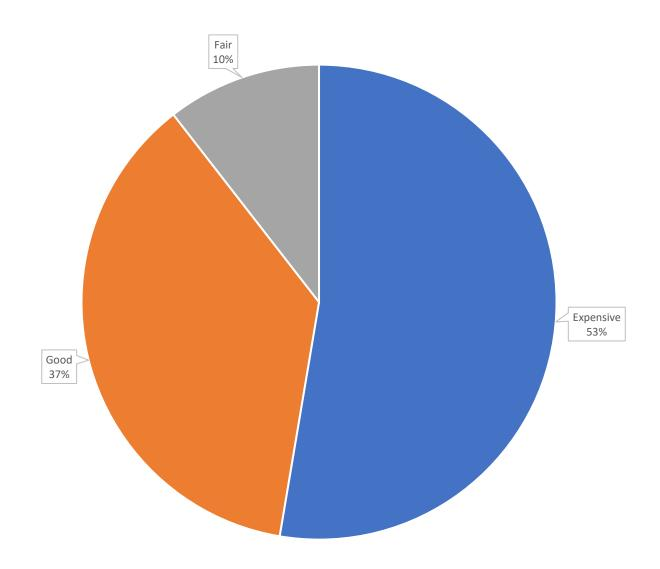
• Overall rating of Congress





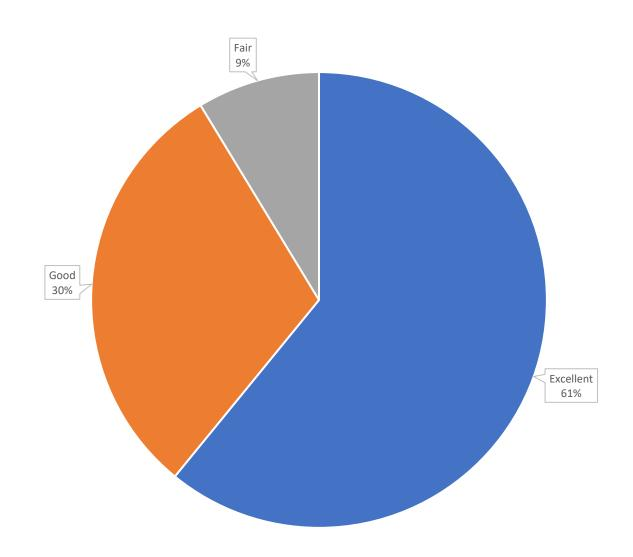
Hotel Accommodation - University Arms and Parker's Tavern, Cambridge

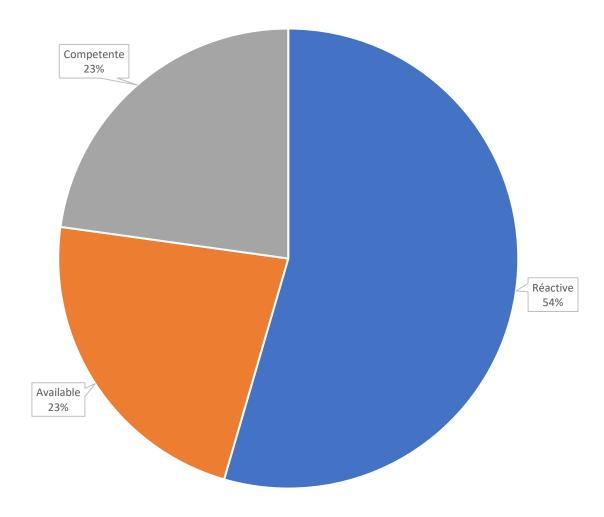






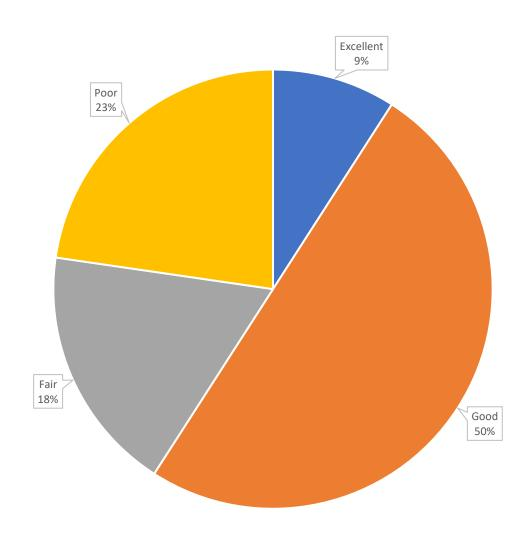
Meeting facilities - Cambridge Union Society





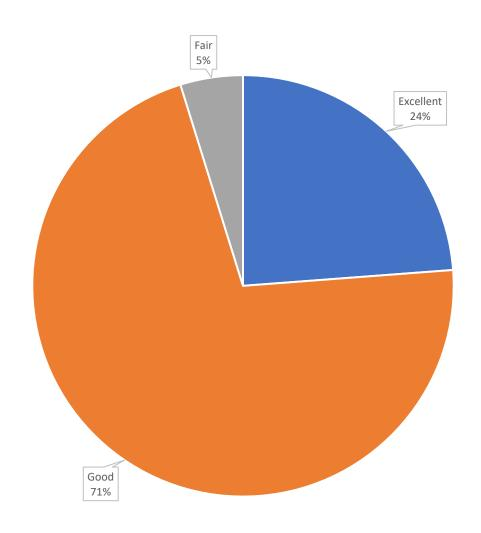


Congress catering Cambridge Union Society



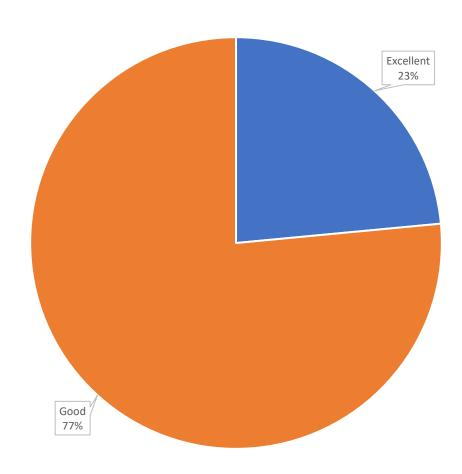


What did you think about the Industry symposium GE - The role of cardiac CT / CT-TOE fusion in the planning of transcatheter intervention?





What did you think about the Industry symposium ABBOTT - MV & TV morphology for imaging specialists, interventional cardiologists and surgeons specimens & imaging?





What session of the scientific program did you most appreciate and why?

- The debates were really amazing, interesting to listen to experts with different view points debate about the given topic
- Medical treatment to prevent progression of AV stenosis. We should try to focus more on preventing disease progression than just invasive treatments
- Surgery for asymptomatic aortic stenosis
- AVR for asymptomatic AS



Please give a summary of the information you received which will be useful in your practise

- Imaging sessions, case presentations
- Learned the value of studying both aspects of a topic so better armed to give all information for patients when offering them procedures without clear cut evidence to support it over another
- It was interesting to hear about the disease staging, I found it particularly interesting that we should not just focus on guidelines and numbers, as every patient is an individual dealing with their co-morbidities such as HTN or optimal medical therapy can often go a long way.
- All information discussed is relevant and needs to be considered on a case by case basis because there is not sufficient grade 1 evidence to support a generic, unique best management option for all patients.

THANKYOU